











## president's station

Dear Fellow Chefs, Colleagues, Ladies and Gentlemen,

Welcome to the November issue of Gulf Gourmet. I would like to first thank everyone who came for our Charity Blood Donation - thank you for helping to save lives. We will have another one in the beginning of the New Year - hope to see even more of you then.

The registration for the Salon Culinaire 2010 is on in full swing. Josephine already reported a good number of entries, so make sure you register (with payment) as soon as possible to avoid disappointments. We know from experience that the live cooking classes especially are booked early.

Andy Cuthbert and Alen Thong have already met with the DWTC - the layout of the Salon will change a little this time, which I believe is the right way for it to grow and move forward. We will also be welcoming junior teams from different countries for the first time. A full update on the Salon will be presented at our next Guild meeting, to be held on November 8th, 2009. The location will be confirmed soon.



I am sure most of you will have seen our new website, <u>www.emiratesculinaryguild.</u>
<u>net</u>. If not, make sure you look at it soon. I am happy to inform you that it's great – a big thank you goes out to Andy Cuthbert and James Griffith for their tireless efforts.

Also, please take a moment to look at the Friends of the Guild pages, and see all the corporate members who support the guild. And please do take a look at the profiles of our corporate members in this issue – Nonions and Ecolab, who is a long time supporter. I would also like to thank all our supporters who are with us through this difficult market situation, and I hope that all businesses recover very soon.

Thanks to Chef Andy Kurfurst and his team from the Renaissance Hotel Dubai for hosting our October meeting.

Culinary regards,

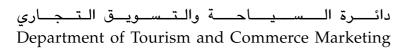
### **Uwe Micheel**

President of Emirates Culinary Guild Director of Kitchens Radisson Blu Hotel, Dubai Deira Creek

### friends of the guild

### friends of the guild

















Thinking of you

Electrolux





























### friends of the guild

### friends of the guild















































### friends of the guild

### friends of the guild









































## CULF CULF

### **CONTENTS**

03 From the President's Station 04 Friends of the Guild

Cover Story
Chef Juraj Kalna, Executive
Chef, The Edge, tells us about his
penchant for facing challenges
and creating history ahead of the
Global Chef competition in Chile.

Events

US Dairy Export Council
demonstrated the fine art of using
cheese in cooking at the Radisson
Blu hotel recently. Some moments.

The Chef's Table
Chef Max Grenard, Executive
Chef, Dubai Creek Golf & Yacht
Club, tells Gulf Gourmet about his
unique experiences with food.

Marketplace
Using Maggi chicken and beef stock powder can be both easy and efficient, as Chef Zain Sidhu, Advisory Chef, Nestlé Professional Middle East, demonstrates.





FROM US, FOR US.











Unilever Foodsolutions
presents
From Prep to Plate
The main course gets more
interesting with these creative
variations by three Dubai chefs.

Welcome to the ECG
Gulf Gourmet extends a warm
welcome to the new corporate
members of the Emirates Culinary
Guild.

Member directory
The A to Z of ECG corporate members.





The Emirates Culinary Guild
Uwe Micheel, President
T: +971-4-340-3128
F: +971-4-347-3742
E: theguild@emirates.net.ae

Created and produced on behalf of The Emirates Culinary Guild by Umaima Tinwala
P. O. Box 27412, Dubai,
United Arab Emirates.
C: +971-50-475-3734
E: u\_tinwala@yahoo.com
E: gulfgourmetdxb@gmail.com

Managing Editor Umaima Tinwala Contributors Tasneem Abdur-Rashid Design Mohamed El Saadany Photographer Amaresh Bhaskaran

Sales and Marketing Moiz Rajkotwala C: +971-50-5523795

# coverstory 12 Gulf Gourmet | Novebmer 2009

## ON THE CUTTING EDGE

Chef Juraj Kalna, Executive Chef, The Edge Restaurant and Lounge, and his team has repeatedly made history this year – first at the Emirates International Salon Culinaire by bagging the top three slots, and next at the Junior Chef of the Year competition, taking home the top four titles. Now, the region is pinning their hopes on him to bag the coveted Global Chef title at the upcoming WACS Congress in Chile. He reveals to Gulf Gourmet the secret behind his groundbreaking success and his plans for the future.

by Tasneem Abdur-Rashid

ubai is renowned for making headlines. From having the world's tallest tower dominating its skyline to housing the world's largest mall, it really is no stranger to being the first, the biggest

and the best. Recently, the UAE was marked on the map again, this time, for being home to The Edge Restaurant and Lounge, currently the trendiest, most exclusive and definitely edgiest restaurant in town. Although the concept of The Edge is definitely unique, what sets it apart from all the other top notch gastronomical destinations is its award-winning kitchen staff.

With an Executive Chef like Chef Juraj Kalna, who is well accustomed to pocketing accolades, having won the Gastronomist of the Year Award in 2006 and 2008, while the first runner up award went to Yerson Behi, the Sous Chef at The Edge, it comes as no surprise that his team did well in 2009. But what came as a total shock was the sheer manner in which the culinary team dominated the entire event. Not only did they win Gastronomist of the Year 2009, but they also took home the second and third place titles. In addition, they won the best live cooking dish of the event, and came first, second, third AND fourth place in the Junior Chef of the Year competition in July. A complete first in the history of the industry.

"We planned it for a while," Chef Juraj confesses with a smile. "It required a lot of dedication from the team, and our success lies in teamwork and in perfecting traditional techniques. Perfect dishes aren't about trying to reinvent the wheel, but about focusing on the simplicity of the food, drawing out its flavour and essence."

So how do chefs that work full-time manage to find the time and energy to prepare for competitions? According to Chef Juraj, they work through the night and forsake their sleep, their social lives, and occasionally, their sanity, to get the practice in.

"We drink crates and crates of Red Bull during competition time," he says with a laugh. "We stay awake the whole night and refine our preparation techniques, learn new recipes, and perfect existing ones. It really does involve a lot of commitment, and every single chef on my team is 100 per cent dedicated to excelling. My kitchen isn't the place to be if you want to relax or have it easy."

PERFECT DISHES ARE
NOT ABOUT TRYING TO
REINVENT THE WHEEL,
BUT ABOUT FOCUSING
ON THE SIMPLICITY OF
THE FOOD, DRAWING
OUT ITS FLAVOUR AND
ESSENCE.



Chef Juraj doesn't just train his staff and encourage them to participate in competitions though. He too actively competes, and having recently won the Middle East and North Africa (MENA) division at the Regional Chef Awards in South Africa, he will travel to Chile for the Global Chef Awards in January 2010.

The eliminations have seen over 80 countries compete to represent their regions, with only seven chefs chosen at the end. During the competition in South Africa, the chefs had to prepare four dishes using ingredients that had been previously disclosed within an extremely tight time frame. With only one assistant and five hours to create gastronomical wonders four times over to twelve judges, allowing only forty-five minutes to create each dish, the competition was extremely intense. But Chef Juraj thrives on challenges and thoroughly enjoyed the experience.

"For the first course, we were given fresh asparagus and an assortment of mushrooms, the second utilised fresh salmon, the third used grassfed lamb, and dessert had to involve dark and milk chocolate with citrus fruits. It was a lot to play around with, so I decided to focus on the core ingredients and create dishes that were simple yet flavoursome, that allowed the ingredients to speak for themselves," he explains.

Chef Juraj's menu began with the delectable Daedal Miscellany, which consisted of red and white tomato formulations with marinated asparagus, quail egg, shiitake and baby mizuna. The second course was Salmon Tritone: olive oil poached salmon with salmon





roe, chilled salmon roll with caper and cream cheese, and Japanese seared salmon with the essence of green peas and micro leaves. The third course was a doublet of lamb: slow roasted loin on a potato and bacon galette with spinach, confit on cauliflower puree with buttered carrots and a sour-cherry decoction.

The crowning glory of the menu was the dessert: a warm chocolate melt-cake with Grand Marnier cloud; pineapple-infused soft biscuit, intense chocolate rondure with passion-fruit conserve and orange ice cream.

His menu clearly impressed the 12 judges, who were looking for the right chef to represent their region; a chef who had the ability to compete at the global event that would be even tougher.

"We haven't been told the ingredients in advance this time, which obviously makes it a lot more difficult than the regional competition," he explains. "We're assuming that it will be a black box competition, where the ingredients will be disclosed the day before the actual event, and we'll have an hour to create a menu."

For a competition like this, according to Chef Juraj, the only way to prepare is to practice cooking with new ingredients, and to refine basic techniques on vegetables, fish and meat.

"There's no point in perfecting certain recipes or certain ingredients as they may not even come up. So the best thing to do is understand all basics – like pureeing, sautéing, and so on, which can be adapted to complement whatever ingredients that come up. I'm not nervous yet, but I probably will be closer to the competition!" he smiles.

For Chef Juraj, every night at The Edge prepares him and his team for surprise competitions. The restaurant and lounge based in Dubai International Financial Centre (DIFC) takes customer focused fine dining to a new level. There are no menus at The Edge – each meal is completely tailor-made for the customer, depending on their likes, dislikes, allergies, budget and how much time they are planning to dine for. Their preferences and requirements are ascertained during the reservation process, and the menus are created exclusively by the team during the day, before the diners are due to come in.

"We try to offer them something different, dishes they ordinarily wouldn't have thought to order. The meal comes as a complete surprise to them, and is more than a dinner – it is an entire experience," he boasts.

Indeed, with the minimum option being the AED 600 six-course, with the most expensive being the unlimited course option costing AED 1200, it truly is a journey of taste. Everything, from the bespoke menu to the careful explanation of the various dishes delivered by the captain, to the attentive, yet discreet service, is exceptional, creating an aura of unparalleled urban sophistication for the customers. And should they offer a customer a dish that they don't particularly fancy?

"We simply remove it and offer an alternative. My staff pays attention to detail in a subtle manner. They are attentive without being annoying. They can discern whether a customer has enjoyed the dish or not, and if not, they will replace it with another without even being asked. We pride ourselves on our excellent service, and all of our customers have commented on this aspect of the concept. It was the owner of the restaurant's desire to bring back excellent customer service, something that is often lacking in many premium establishments," he explains.

Having worked in some of Dubai's most exclusive restaurants for ten years (including the JW Mariott and Emirates Towers), Chef Juraj has definitely come a long way since his childhood, watching his mother prepare meaty Slovakian meals, and his teenage years attending hotel school in his home country, Slovakia.

Dedicated, focused and extremely passionate about his career, he admits that as a teenager, he had a

FOR ME, ITS NOT JUST THE FOOD THAT MAKES THE PERFECT MEAL - IT'S THE COMPANY - THE PEOPLE WE HAD IT WITH, THE CONVERSATION, THE LAUGHTER AROUND THE DINNER TABLE.



very distinct plan for himself. He aimed to have been involved in the opening of a new restaurant of which he would be the Executive Chef (check), and he also planned to have numerous accolades under his apron, all by the age of 30 (check). And now that he's achieved this, the sky's the limit.

"Of course I'd love to own a restaurant some day," he reveals. "A casual, informal restaurant that focuses on good, simple cuisine, like my mama's. Nothing beats her cooking!"

Chef Juraj admits that his mother's cooking has always been superior to his, and it was her talent that inspired him to become a chef. Cooking definitely runs in the family, and his younger sister is currently at hotel school. Even his wife, whom he has known since they were at school together, enjoys cooking, and whenever they hold dinner parties, they both cook together.

"My mother was a teacher by profession, but she also loved to cook, and had a catering business on the side until she retired. For me, it's not just the food that makes the perfect meal though, it's the company. My wife and I always remember certain dishes by the fond memories that accompany it – the people we had it with, the conversation, the laughter around the dinner table. Dining is far more than just the process of eating – it is an emotional experience as well."

It is this ethos that Chef Juraj takes wherever he goes, adding a little bit of soul to every dish he creates – and it is this that makes him, and his restaurant, at the cutting edge of Dubai's ever-growing culinary scene.

16 Gulf Gourmet | Novebmer 2009 Gulf Gourmet | Novebmer 2009

events

## CHESY DELIGHTS


Some moments from the recently held workshop on US cheese courtesy the US Dairy Export Council.

ALL ROADS LED TO THE RADISSON BLU HOTEL AS THE US DAIRY EXPORT COUNCIL DEMONSTRATED HOW TO BEST USE THE FINE CHEESE PRODUCED IN THE US.

















AFTER AN ENLIGHTENING SESSION ON COOKING, PARTICIPANTS COULD EXPERIENCE THE FLAVOURS AS THEY SAMPLED THE DISHES PREPARED FOR THE DAY. A DELECTABLE **EXPERIENCE FOR SURE!** 




### events























### What does food mean to you?

It's not only a job, it's a passion.

### How different are you in the kitchen and out of it?

In the kitchen, I am stricter. Quality means discipline.

### A special guest/s you have cooked for? What made it memorable?

Queen Elizabeth, for the Commonwealth in Malta in 2006. What makes it memorable is the challenge and great satisfaction of serving all those important people at one time.

### Can you tell us about a funny kitchen disaster?

I was meant to cook in a farmhouse in Africa. When we entered the house, we had a very friendly, unexpected guest, who messed up our kitchen - all sorts of things were found on the floor, including eggs, sugar, flour, pepper. The chef was a monkey!

### Who cooks at home?

My wife.

### What do you do when not cooking?

I am on the other side of the table.

### Do you eat to live or live to eat?

I live to eat.

### What is your favourite dish?

Autumn, mushroom, game.

### What would you never eat?

Exotic food.

### What's been your worst experience with food?

When the electricity went off during service, and we did not manage to finish the food properly.

### And your best?

A dinner on the Great Wall of China.



### thechef'stable

What cuisine, apart from your own, are you partial towards?

A twist of Continents and molecular cuisine.

If you were to live on one dish for an entire month, which would it be and why?

Sushi, because at least I still have a selection from which to choose from.

What's your favourite kitchen appliance

Paco Jet, because it is the fastest sorbetier machine.

### Starter

**Prawn Spring Roll Mojito** 

Deep-fried rice paper filled with minted prawns, glass noodles and vegetable julienne, served with a brown sugar, rum and lime dressing.

### Fish Course

### Monkfish tail

Roasted monkfish tail pricked with wild garlic and fresh thyme, accompanied by a sauce vierge set on a bed of confit portabello mushroom, fresh tagliatelle and a mixed bell pepper fricassee.

### **Meat Course**

### **Duo of Duck**

Duck leg confit with crushed potato and Périgourdine sauce, topped with pan-fried duck foie gras escalope, accompanied by mange tout and marbled pumpkin.

### Dessert

### Aqua Tea Experience

A creamy green tea panacotta, white forest black tea gateau, lychee tea sorbet and an infusion of flower tea.

What's the one ingredient you cannot cook without?

Salt.

What's the most overrated ingredient/ dish?

Hamburger.

Your favourite cologne?

Jean Paul Gaultier.

Your favourite brand of suits?

Bragard.

Your favourite brand for accessories? Global.

Your favourite film?

Ratatouille.





### Your kind of music is...

Les Enfoires (French Singers).

Your favourite bar/nightclub in Dubai? Belgian Beer Café.

Your most memorable vacation.

The Philippines.

If you could cook for a celebrity, who would you cook for?

My soon-to-arrive son or daughter.







### STOCKING UP ON FLAVOUR

Chef Zain Sidhu, Advisory Chef, Nestlé Professional Middle East, highlights the many advantages of Maggi Chicken and Beef Stock powder. Gulf Gourmet takes a listen.

28 Gulf Gourmet | Novebmer 2009 Gulf Gourmet | Novebmer 2009



### Tell us a little about the product - name, contents, etc.

MAGGI Chicken stock and MAGGI Beef Stock are convenience products from Nestlé Professional, specifically formulated for the Out of Home Industry. As a fundamental ingredient in kitchens across the world, it is important that the MAGGI Powder Stock range is consistent in quality, texture and taste. Made from real chicken and beef, the MAGGI stock range is the perfect time saver for busy hotels, restaurant outlets and catering companies. The MAGGI Stock Range is in a powder format, and can be used as a liquid stock or dry seasoning.

### What are the key elements to look for in a good stock?

The appearance of the stock must be clear, the dominant aroma must be of strong chicken or beef scent, and it should be flavoured mildly with a good balance of herbs.

### How many of those elements can you find in this product, and in what degree?

The MAGGI Stock range provides a clear stock with low salt and fat content to ensure the Chef has flexibility to tailor-make each dish to his liking. Created using real chicken and beef, the MAGGI Stock range is bursting with flavour.

### Can you tell us how chicken stock is traditionally made?

Yes, chicken stock is made from the carcase (bones) of the whole chicken. They are washed and cleaned. The next step is to clean and cut the mirepoix of vegetables, which are known as 'root vegetables', such as carrots, leeks, celery and onions. Place the bones and vegetables in a deep stock pot, and cover with cold water. Bring to a boil and skim the scum from the top. Add a bouquet garni (sprig of thyme, bayleaf and a small celery stick, tie with string) to the stock. This will give the stock a more aromatic flavour. Let the stock gently simmer for approximately 3 -4 hours. When the stock is ready, strain it through a

conical strainer into a clean container. Allow to cool, then cover well, and place into the chiller.

### What are the various uses of stock? Can you give some examples.

There are many applications for stock – it can be used to make soups, sauces, consommés, as a seasoning for burgers, rice dishes, pasta and kebabs.

### Can you give us some information about the history of the MAGGI Stock range?

The original company came into existence in 1872 in Switzerland, when Julius Maggi took over his father's mill. It quickly became a pioneer of industrial food production, aiming at the improvement of the nutrition of worker families. It was the first to bring proteinrich legume meal to the market, which was followed by ready-made soup in 1886.

The 'MAGGI Bouillon cube' was introduced in 1908, as a meat substitution product. A quality, cost-effective alternative to real chicken and beef, whilst still delivering the nutritional benefits and flavour.

### Can you give us a comparative analysis of fresh vs powdered, listing the pros and cons of both?

Of course, most Chefs prefer fresh. However, nowadays, with demands on time, many Chefs convert to 'convenience products', which can actually help them in many different situations. We at Nestlé Professional regard our products as 'Chef solutions', assisting the Chef to save time and cost on basic ingredients, which means more time to add special touches that enlighten guests.

### How can this product be a value addition to a kitchen?

All products from our MAGGI stock range are a 'fundamental ingredient in the kitchen' they provide quick solutions, save time and reduce wastage. It is also more cost effective than making stocks from fresh ingredients.





### SAUDI MEAT KEBAB -KEBAB EL MIROU

Serves 10 persons

### **INGREDIENTS**

- 1 kg minced beef
- 1 cup plain flour
- 1.5 teaspoon ground black pepper
- 1 teaspoon ground cinnamon
- · 2 teaspoon ground coriander
- 6 cloves garlic, crushed
- 2 egg
- 4 cubes MAGGI Beef stock (40g MAGGI Beef Stock powder/ paste), dissolved in water
- 4 tablespoons vegetable oil or ghee

### METHOD

In a large bowl, mix the minced meat with the flour, all spices, garlic, egg and the dissolved MAGGI® Beef stock until a well combined mixture forms. Divide the mixture into small equal size balls.

Heat oil or ghee in a large frying pan and fry the meat balls for 4-5 minutes or until golden brown. Serve hot.

### CHICKEN SALONA Serves 10 persons

### **INGREDIENTS**

- 2 ½ kg chicken, cut into pieces
- 2400 ml water
- 3 tablespoons vegetable oil
- 5 medium onions, finely chopped
- 5 cloves garlic, crushed
- · 1 small fresh ginger, peeled and crushed
- · 2 tablespoon tomato paste
- 800 g potatoes, cut into large cubes
- · 800 g baby zucchini, peeled and cut into thick slices
- 800 g eggplants, peeled and cut into large cubes
- 900 g tomatoes, chopped
- 5 dried limes
- · 3 small green chilli peppers, chopped
- 5 cubes MAGGI® Chicken stock (50g MAGGI Chicken Stock Powder/ Paste)
- 2 tablespoon Arabic mixed spices
- · 2 teaspoon ground cinnamon
- 2 teaspoon ground turmeric
- 2 teaspoon curry powder
- · 2 teaspoon garlic powder
- 2 teaspoon ground coriander
- 2 teaspoon whole cardamom pods
- 1 teaspoon chilli pepper
- 2 medium green bell pepper, cut into thick slices
- 2 cups coriander leaves, chopped

### METHOD

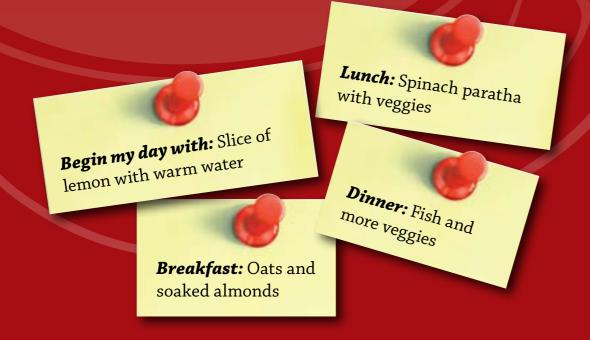
Place chicken pieces in a large pot, cover with the water, and bring to boil, skimming froth as it appears, cover and cook on low heat for 20 minutes. Drain and reserve stock.

Heat oil in a large pot, add and cook onions until golden brown. Add garlic, ginger, tomato paste, potato, baby zucchinis, eggplants, tomatoes, dried limes, stir and cook for 3-4 minutes. Add the chicken pieces, reserved chicken stock, MAGGI® Chicken stock cubes, all spices and bell pepper.

Bring to boil, cover and simmer for 10 minutes. Add coriander, simmer for another 10 minutes, or until potato and chicken are tender. Serve hot.

### UP CLOSE AND PERSONAL...

... with Harsha Makhija from Dream Uniforms.







Friday meals: Gado gado at home nowadays, but have decided to do brunches at all the new places in Dubai. Missing all the good food!



My most cherished childhood memories: Picnic lunches at the park or beach with my cousins



College days: Kingfish curry (very hot) in a shack on the beach in Goa



A cuisine you may have heard about, and are quite keen to sample: Slovenian Cuisine. My dad brought me this cookbook from his trip and the pictures look delicious



A dish that you have cooked for a loved one recently: Strawberry Yoghurt Cake with my girls and their friends. With them and for them



Best cook is...: Sittal Patel and Ghazaleh Jahangir. I would bet on these two - Sittal for the veggies and Ghazaleh for all else

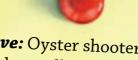


Favourite kitchen appliance: Please could we have this question again after a year? I am speechless and want to drop names of fancy kitchen weapons, but I do not cook!



Your favourite from your mom's kitchen: Hilsa (type of fish with a million bones) cooked Sindhi style, with heaps of garlic, onions and tomatoes





Love: Oyster shooters with a vodka



Favourite restaurants: (World, UAE) Entrecote in Paris. Zuma in Dubai, Buddha Bar, The Beach at the Royal Mirage. The Irish Village. Vintage at Wafi. And Mango-something at South Beach Miami. Have not been to any of the new ones



Always available in my refrigerator: Fruit



Favourite dining companion: Niraj Makhija. Charming and incredibly humorous. He truly is my most favourite dining and wining companion

Most romantic meal: The

appropriate beverage is

a pre requisite, and here

gastronomical experience:

· Caviar with crackers and

• Wasabi prawns, like in

• Pumpkin Gnocchi with

Champagne

• Water chestnuts in

Zhenghe's

coconut milk

herbs

is my idea of a perfect



Cannot resist buying at a

supermarket: Bakeman's chips

Hate: anchovies

Patel residence with Rocket salad, spicy chickpea salad, coleslaw and the best homemade quiche, accompanied by wholegrain mustard baby potatoes, followed by berry cheesecake



Your most memorable meal: Christmas dinner at the

GULF GOURMET | NOVEBMER 2009 37




g frompreptoplate

## TIMOTHY EXECUTIVE CHEF COMPLEX

NOVOTEL HOTEL, WTC









## Angus beef with a herb pesto crust, brown onion mash with a light demi glace sauce



### **INGREDIENTS**

- · 200 gms Angus beef tenderloin
- · 20 gms Knorr pesto primerba
- 20 gms fresh bread crumbs
- 60 ml olive oil
- 10 gms mustard
- 80 gms Knorr demi glace
- 1 ltr water
- 30 gms green asparagus
- Salt and pepper to taste
- 140 gms potato
- 40 gms onions, chopped

### **METHOD**

- Combine the bread crumbs, mustard, olive oil and pesto together in a bowl. Season to taste.
- Season the beef and pan sear on a hot pan. Smear the top surface with some of mustard, top with the bread crust, and bake in the oven to your cooking preference.
- For the sauce, add the **Knorr demi glace** in the water and simmer for about five minutes. Puree the potato, then add brown onions, chopped and cooked with butter, and then add some pesto. Pipe into a half scooped potato shell, and bake in the oven. Steam the asparagus, season well and serve as shown.





### **INGREDIENTS**

- 180 gms sea bass fillet
- 30 gms risotto
- 15 gms **Knorr pesto primerba**
- 100 gms **Knorr tomato pronto**
- 5 gms garlic, chopped
- 10 gms onions, chopped
- 40 ml olive oil
- 35 gms carrots
- 35 gms zucchini
- 40 gms parmesan cheese
- 10 81110 Pur 11100ur er
- 30 gms butter
- 200 ml vegetable stock
- Salt and pepper to taste

### **METHOD**

- Sweat the onions and garlic with olive oil. Add the risotto rice, and add vegetable stock. Cook for 10 minutes till the rice is well cooked, or to your preference. Add the pesto and then the parmesan cheese.
- Season the sea bass and pan sear on a non-stick pan. Sauté the vegetables in butter, and season well with salt and pepper. Heat up the tomato coulis and season.
   Serve the dish as shown, garnished with a sprig of fresh herb.

Seared Sea bass on a bed of pesto risotto, vegetable tagliatelle and rich Knorr tomato coulis

42 Gulf Gourmet | Novebmer 2009 Gulf Gourmet | Novebmer 2009 43

g frompreptoplate

## SANJAYA BANDARA EXECUTIVE CHEF

ETA STAR HOSPITALITY LLC









### Italian-style fresh Salmon



### **INGREDIENTS**

- 130 gms fresh salmon
- 10 gms seedless tomatoes, diced
- 5 gms fresh basil leaves
- 5 gms capers
- · Fresh chopped garlic claw
- 2 tsp lemon juice
- A little olive oil
- A little balsamic vinegar/balsamic jue
- · Knorr Pesto Primerba to taste
- · Salt and pepper to taste

### **METHOD**

- · Clean the fresh salmon, remove the skin and small bones, and cut into equal sized cubes. Keep aside.
- Cut the tomatoes into equal sized cubes and keep aside. Finely chop the fresh basil leaves, capers, and garlic claw.
- Mix everything together, and add lemon juice, olive oil, balsamic vinegar, and salt pepper according
- Place a round mould on a plate and fill it with the salmon cubes. Press down gently so it takes the shape of the mould. Then arrange a small mixed salad bouquet, and place it on top of the salmon. Dress with Knorr Pesto Primerba and a little balsamic jue.

### Mixed Seafood Soup







### **INGREDIENTS**

- 130 gms fresh mixed sea food (calamari, mussels, hammour, shrimps, crab)
- **Knorr Tomato Pronto**
- 5 gms garlic, chopped
- 5 gms onion, chopped
- 10 gms fresh tomato, diced
- 1 pc green chilli, sliced

- 5 gms fresh basil leaves · A pinch of oregano
- A little olive oil
- 5 gms grated parmesan cheese

### **METHOD**

- Clean all the seafood well and keep aside. Mix the **Knorr** Tomato Pronto with onion and basil and blend finely.
- In a clean pot, melt some butter and sauté the garlic, onion and green chilli. Add the mixed seafood, and sauté well. Make sure you add the fish and crab meat last. Add the tomato sauce, about one and a half mediumsized ladlefuls.
- Then add little fish stock, and let it boil for a while. At last, season with salt and pepper, and add some fresh shredded basil leaves, a little oregano, and some grated parmesan cheese. Top with olive oil and serve.

46 Gulf Gourmet | Novebmer 2009 Gulf Gourmet | Novebmer 2009 47

## VINCENT GOMES EXECUTIVE CHEF

LE MERIDIEN BEACH RESORT AND SPA









### Pan seared Gulf shrimps on vegetable rissoles with tomato jam and basil pesto



### **INGREDIENTS**

- 80gms Gulf shrimps (de-shell and clean)
- 30 ml olive oil
- 3 gm crushed pepper
- · Salt to taste
- 30 gm asparagus tips
- 30 gm mushroom
- 20 gm spring onion
- 30 gm zucchini cubes
- 30 gm suash
- 20 gm bread crumbs

### For the tomato jam

- 80 gms Knorr Tomato Pronto
- 1 tsp sugar
- 20 ml lemon juice
- · 20 gms onion, chopped
- 20 ml olive oil
- To serve
- 1 tsp Knorr Pesto Primerba

### **METHOD**

 Slice and marinate the gulf shrimps in olive oil and season it. Arrange the shrimps on butter paper in ring form, overlapping each other. Place the ring on the pan and pan sear till done, keeping the ring intact.

### For the vegetable rissoles

 Sauté mushroom, zucchini cubes and spring onion, keep aside. Bake pumpkin in the oven, remove the pulp and mash it. Mix the sautéed vegetables. Add olive oil and seasoning, shape it in patty form crumbed and pan fry.

### For the tomato jam

- Sweat garlic and onion in olive oil, add *Knorr Tomato Pronto*, sugar, lemon juice and slow cook till reduce to a paste like jam.
- To serve, spread tomato jam on the plate, place vegetable rissoles on it, and top with the prawn ring. Garnish with Knorr Pesto Primerba.

## Grill smoked beef steak, forestiere ratatouille, layer of leek, Idaho potato and green lime glace







### INGREDIENTS

- 150 gms US beef striploin
- 30 ml olive oil
- 80 gm Knorr Tomato Pronto
- · 3 gm Black pepper
- 1 tsp Dijon mustard
- 1 pc Hickory smoking bag

### For the forestiere ratatouille

- 50 gm Portabella mushroom, cubed
- 30 gm Mountain mushroom, cubed
- 20 gm white onion, chopped
- 5 gm garlic
- 2 gm fresh thyme
- 20 ml olive oil

### For the Idaho potato

- 40 gm leek (white part)
- 80 gm Idaho potato
- 20 ml olive oil
- Salt and pepper to taste

### For the green lime glace

- 100 ml Knorr demi glace
- 20ml lime juice
- 3 gm black pepper crushed
- $\bullet$  30gm shallots
- 1 pc lime zest
- 20 gm butter

### **METHOD**

 Marinate the beef striploin with Dijon mustard, olive oil and seasoning, rest it for 1 hour in chiller. Seal it on grill, place it in hickory Smokey bag with *Knorr Tomato Pronto* and cook it on the grill.

### For the forestiere ratatouille

· Sweat garlic and chopped white onion in olive oil with cubes of mushroom and thyme and keep aside.

### For the Idaho potato

• In a baking tray, arrange the slices of Idaho potato and leek alternately, drizzle with olive oil and seasoning, cover with aluminum foil and bake till done.

### For the green lime glace

 Add limejuice, crushed black pepper and shallots, and simmer on slow heat with *Knorr demi glace*. Reduce for while, finish with lime zest and butter.

To serve, slice the beef striploin and place it on Idaho potato with smoked tomato pronto. Drizzle green lime glaze and garnish with forestiere ratatouille.

50 Gulf Gourmet | Novebmer 2009 Gulf Gourmet | Novebmer 2009





### COMPANY

With more than \$6 billion in global sales, Ecolab is the global leader in cleaning, sanitizing, food safety and infection control products and services.

### **HEADQUARTERS**

St. Paul, Minnesota, USA

### **FOUNDED**

Ecolab has been partnering with customers for more than 80 years. St. Paul native Merritt J. Osborn started Economics Laboratory in 1923. Our name was changed to Ecolab in 1986.

### **EMPLOYEES**

More than 26,000 associates worldwide

### **GLOBAL REACH**

Ecolabserves customers in more than 160 countries

across North America, Europe, Asia Pacific, Latin America, the Middle East and Africa.

- Africa/Middle East
- Asia/Pacific
- Europe
- Latin America
- North America

Ecolab delivers comprehensive programs and services to the foodservice, food and beverage processing, hospitality, healthcare, government and education, retail, textile care, commercial facilities, and vehicle wash industries.

Ecolab is committed to assisting customers worldwide with their unique needs by providing them with comprehensive, value-added solutions and professional, personal service. With more than 14,000 sales-and service experts, Ecolab employs the industry's largest and best-trained direct sales-and-service force, which advises and assists customers in meeting a full range of cleaning, sanitation and service needs.

### \$4,000 TO BE WON WITH THE USA RICE

Healthy Recipe competition





DUE TO THE HUGE SUCCESS OF THE PREVIOUS YEARS, WE ARE PLEASED TO ANNOUNCE A MAJOR NEW COMPETITION FOR 2009.

THIS YEAR THERE ARE 2 PRIZES OF \$2,000 EACH TO BE WON, ONE FOR A HOT DISH CATEGORY AND ONE FOR A COLD DISH CATEGORY.

Healthy eating has become one of today's hot topics, and U.S. rice is a perfect way to ensure a healthy menu. What better way to achieve this than to think of some exciting new recipe ideas featuring American rice for your restaurant.

All you have to do is send us your ideas for a healthy recipe, hot or cold, using American long or medium grain rice. It's as simple as that. The recipe can be for any type of dish: starters, main courses, desserts, or anything in between. A cook off will take place in Dubai to decide the ultimate winners, which will be judged by some of the Middle East's most respected chefs.



Please email your entries to customer@usarice.com or fax to (+971) 4 222 8307 by November 15th 2009 together with your name, address and place of work.



All entries become the property of USA Rice Federation and may be used in publicity material. The recipes must contain American rice as one of the ingredients. USA Rice Federation accepts no responsibility for entries that are lost, illegible, altered, delayed or damaged. Competition only open to full-time chefs and student chefs.

52 Gulf Gourmet | Novebmer 2009 53

### welcometotheECG



No ONIONS ..... ONLY.....NONIONS

All Needs Gen Trading LLC (ANGT), Dubai - UAE, was founded and registered in December 2004, and operations commenced in early

2005, and is headed by the father and son duo team of Dr Vinod S Ruchani and Ashwin V Ruchani.

**ANGT** is the Global Business Development, Marketing, Sales & Principal Distribution Centre for its JV Manufacturing Units based in India, operating under the name of R.R. Retort Foods Pvt. Ltd. The manufacturing plants are ISO 9001:2000 & HACCP Certified, and are operating with state-of-the-art processing & advanced retort packaging Japanese technology of the next generation.

ANGT-RRRF specializes in the manufacture of 100 per cent natural products, free of preservatives, artificial colours and flavours, with an extended shelf life of 18 months at room temperature without refrigeration. Once the packs opened, they need to be refrigerated, and should be used within 30 days. Currently, we have a core team operating from the UAE for the global markets of the Middle East & Africa, Far East & Europe. NONIONS and SIPPY are registered brands and trademarks of RRRF-ANGT.

NONIONS - Sauteed Onion, also known as Buna Huaa Pyaaz or Varetiya Ulli, or Ginisang Sibuyas or Majoon El Basal Maklei. 100 per cent natural, readyto-use product, free of peeling, chopping, frying and



freezing, laborious work, storage. Most essentially, a large saving for food services - HORECAS, institutional caterings, ship chandeliers. We assure no compromise on the quality, and maintain high standards, aroma,

and taste to aid the innovative cuisine of the masters of the kitchens and their team. We are now going to introduce other variants as well.

SIPPY - Sweet corn kernels - bright yellow, tender, whole and crispy, farm fresh tasty, ready to eat or use. 100 per cent natural, free of preservatives, artificial colours or flavouring. Available in packs especially for foodservice and institutional catering.

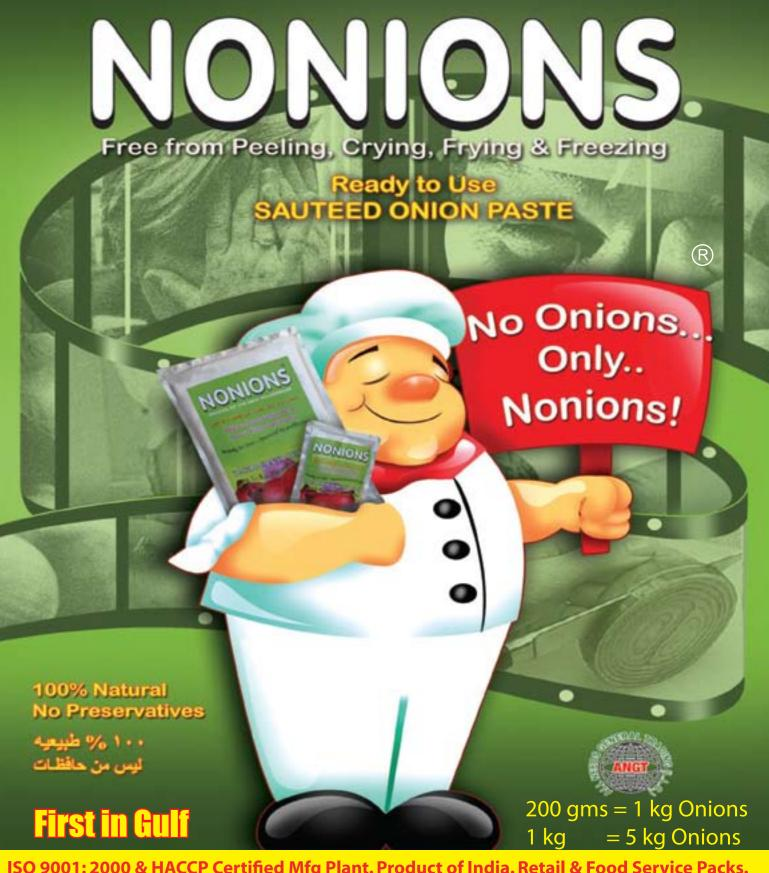
### *New Products to be introduced:*

**SIPPY** - Tomato paste of high quality and various grades, mainly for the food services division - horecas & institutional caterings. A 100 per cent natural product with no preservatives/artificial colours or

SIPPY - Superior quality tomato puree for foodservice/ horecas, institutional catering. A 100 per cent natural product with no preservatives, artificial colours or flavours.

SIPPY/FYNBOS - Creative specialty. Unique and innovative jams, pickles, savorings, dips, sauces etc.

Trade Enquiries - Mail: impex@angtdub.ae; **F:** + 9714 3523505; **M:** + 971 55 8964874



ISO 9001: 2000 & HACCP Certified Mfg Plant. Product of India. Retail & Food Service Packs.

- 1 Kg of "NONIONS" Pack equal to 5 Kg of Raw Onions (Yield Test)
- 1 Table Spoon(15 Gms) = 70 Gms of Raw Onions / 1 Medium Sized Onion
- Shelf Life of 18 months without Refrigeration. Store at Room Temperature.
- Once opened needs to be refirgerated and can be used within 30 Days. Also known as "MAJUN EL BASL MAKLEI", "BHUNA HUAA PYAAZ", "VARETIYA ULLI", "GINISANG SIBUYAS"

:impex@angtdub.ae Fax -9714 3523505 **KUWAIT** :info@farmland-kw.com Fax - 9652 4311437 **QATAR** : info@arizona-gatar.com Fax - 974 4583239 : TafseerM@enhanceoman.com Fax - 968 24526361

Soon in Bahrain, Saudi Arabia and Rest of Middle East & Africa.

### Al Ghurair - Foodservice Division

Mr. Sameer Khan Mobile No: 050 450 9141 Office No: 04 8852566 Email: SameerK@alghurairgroup.com

### Al Sharq Al Aqssa Group

Ms. Lorena Joseph Mobile No: 050 454 36 81 Email: lorenaj@eim.ae

### Aramtec

Mr. Syed Iqbal Afaq Mobile No: Office no: Email: syediqbal@aramtec.com

### Bager Mohebi

Mr. Radwan Mousselli Mobile No: 050 387 2121 Office No: 04 3417171 Email: radwan.bme@mohebi.com

### **Bocti Overseas**

Mr. Antoine A. Sater Office No: 04 3219391

### Boecker Public Health Food Safety

Mr. Antoine A. Sater Office No: +961 (3) 209 817 Email: ceo@boecker.com

### Bragard LLC

Mr. Nicolas Dujardin Mobile No: 050 1490535 Email: Nicolas.dujardin@bragard.com

### Churchill China PLC

Mr. Glenn Ewart Mobile No: +44 7974 919548 Office No: +44 1782 524361 Email: Glenn.Ewart@churchillchina.plc.uk

### Custom Culinary – Griffith Laboratories

Mr. Khaled Hamza Mobile No: 050 2880380 Office No: 04 8818525 Email: khamza@griffithlaboratories.com

### Ecolab Gulf FZE

Mr. Andrew Ashnell Mobile No: 050 5543049 Office No: 04 88736 44 Email: andrew.ashwell@ecolab-gulf.ae

### Elfab

Mr. Ahuja M.S. Office No: 04 337 7378 Email: Elfab@eim.ae

### **EMF Emirates LLC**

Mr. Pierre Feghali Mobile No: 050 4533868 Office No: 04 2861166 Email: pierre@emf-emirates.ae

### **Emirates Snack Foods**

Mr. Ron Pilnik Mobile No: 050 6572702 Office No: 04 267 2424 Emai: rdpesf@emirates.net.ae

### Faisal Al Nusif Trading LLC

Mr. Thomas Das Mobile No: 050 625 3225 Office No: 04 3391149 Email: fantco@emirates.net.ae

### Federal Foods

Mr. Mohammad Aboul Naja Office No: 04 339 0005 Email: manaja@federalfoods.com

### Fonterra

Mr. Amr W Farghal Office No: 04 3388549 Email: amr.farghal@fonterra.com

### Food Specialities LLC

Mr. P.L. Sudheer Kumar Mobile No: 050 6554770 Office No: 04 340 7471 Email: Sudheer@foodspecialities.com

### Frisch & Frost

Mr. Hans Boettcher Mobile No: 0049 1629069053 Email: h.boettcher@frisch-frost.at

### Greenhouse

Mr. Petros Hadjipetrou Mobile No: 050 6282642 Office No: 06 5332218/19 Email: greenhse@emirates.net.ae

### Horeca Trade

Mr. Hisham Jamil Office No: 04 347 71 66 Email: hisham.jamil@horecatrade.ae

### IFFCO Foodservice

Mr. Syed Kazim Najam Mobile No: 050 634 5481 Office No: 06 5029239 Email: Snajam@iffco.com

### Jashanmal National

Mr. Sebastian De Souza Mobile No: 050 6526908 Office No: 04 2277780 Email: desouza@jashanmal.ae

### JM Foods LLC

Mr. Robert Mitchell Office No: 04 3386580 Email: robert@jmfoodgulf.com

### JohnsonDiversey Gulf

Mr. Marc Robitzkat Mobile No: 050 459 4031 Office No: 04 8819470 Email: marc.robitzkat@jonhnsondiversey.com

### Laederach Middle East

Mr. Philippe Blindenbacher Mobile No: 050 895 1715 Office No: 04 299 8283 Email: Philippe.blindenbacher@laederach.ae

### Lamb Weston

Mr. Sajju Balan Mobile No: 050-4907980 Email: 'sajjubalan@lambweston-nl.com'

### LG

Ms. Anita Shah Email: anitashaa-j@gmail.com

### Masterbaker

Mr. Ram Naravan Mobile No: 050 424 8020 Office No: 04 8815055 Email: ramn@switzgroup.com

### Meat Livestock Australia (MLA)

Mr Ian Ross Mobile No: 00973 396 99154 Office No: 00973 17223003 Email: iross@mla.au

### Mitras International Trading LLC

Mr. Jagdish Menon Mobile No: 050 6546661 Office No: 04 35230001 Email: jagdishm@eim.ae

### Mohamed Hareb Al Otaiba

Mr. Tahir Chatawala Tel: 04 3414900 Email: info@mhao.ae

### Multivac Middle East (FZE)

Mr. Hans A. Isacson Mobile No: 050 4823820 Office No: 04 2991980 Email: hans.isacson@ae.multivac.com

### **RAK Porcelain**

Mr. Ravi Email: ravi@fnbekfc.ae

### Royal Culimer FZE

Jeroen Tollenaar Tel +971 4 8817847 Email: jtollenaar@culimer.com

### Seascape Int'l General Trading

Mr. Ibrahim Al Ghafoor Office No: 04 3378220 Email: ghafoor@seascape.ae

### Dairy Products France

Ms. Morgane Danet Office No: 04 2833741 ext 202 Email: Morgane/danet@sopexa.ae

### Target Bakery & Pastry Combination ME

Mr. Gerhard Debriacher Mobile No: +965 682 5428 Email: gdebri@emirates.net.ae

### Transmed Overseas

Mr. Hani Kiwan Office No: 04 334 9993 Ext 386 Email: hani.kiwan@transmed.com

### Technical Chemical Laboratories

Mr. Ghalal Ghaly Mobile No: 050 2489498 Office No: 04 267 5820 Email: galaghaly@tcl-eg.com

### **Unilever Foodsolutions**

Mr. Hisham El Taraboulsv Office No: 04 8815552

### Arab Market & Finance, Inc.

Ms. Lina Kanaan Phone : +961-1-740378 / 741223 / 751262 Email: linak@amfime.ae

### National Honey Board c/o Arab Market & Finance, Inc.

Ms. Lina Kanaan Phone : +961-1-740378 / 741223 / 751262 Email: linak@amfime.ae

### **US Meat Export Federation**

Ms. Lina Kanaan Phone : +961-1-740378 / 741223 / 751262 Email: linak@amfime.ae

### US Dairy Export Council

Ms. Rola Email: amfime@cyberia.net.lb

### Winterhalter ME

Mr. Joachim Dandia Tel: 009716 7447401 Email: jdandja@winterhalter.ae

### Convotherm

Mr. Gerhard Eichhorn Tel: 0049 8847 670 Email: g.eichhorn@convotherm.de

### Steelite International

Mr. Gavin Dodd Mobile: +97150 6920151 Email: gavindodd@ronai.co.uk

### **Dudson Group**

Ms. Sharon Black Email: Sharon.black@dudson.com

### Truebell Marketing & Trading

Mr. Bhushant J. Ghandi Mobile: +97150 6460532 Email: fsd@truebell.org

### Barakat Quality Plus

Mr. Jeyaraman Subramanian Tel: 009714 8802121 Email: jr@barakat.com Mr. Mike Wunsch Tel: 009714 8802121 Email: mikwuuae@emirates.net.ae

### MKN Maschinenfabrik Kurt Neubauer GmbH & Co

Mr. Stephan Kammel Tel: +49 (5331) 89207 Email: km@mkn.de

### SAFCO

Mr. Ajit Sawhney Tel: 009716 5339719 Email: ajit@sawhneyfoods.ae

### John Holt Foods

Mr. Alen Thong Tel: 009715 347 20 49 Email: jathong@emirates.net.ae

### DOFREEZE LLC

Mr. Aamer Fayyaz Tel: 04 3476320

Email: afayyaz@emirates.net.ae

### Bahraja Trading

Tel: 009714 7447401 Email: bahraja@emirates.net.ae

### SADIA

Mr Patricio Email: patricio@sadia.ae Mr. Daniele Machado Email: Daniele.Machado@sadia.com.br

### Nestle Professional ME

Mr. Nauman Ehsan Email: Nauman.Ehsan@ae.nestle.com

### Electrolux Mr. Mauro Zanchetta

Email: mauro.zanchetta@electrolux.it

MEMBERSHIP

FOR

APPLICATION



Date of Application:			
Family Name: (Mr./Ms./Mrs.)			
First Name/s:			
Nationality: Civil Sta	utus: Date of Birth: d	Date of Birth: dd/mm/yy	
Name of Employer:	Address in Home Countr	y:	
Work Address:			
	Tel:	Tel:	
Web Address:	Email:	Email:	
Telephone Office:	Professional Title:	Professional Title:	
Fax Office:			
	Type of Membership Req	uuired: (Please tick one)	
Tel. Home:			
Fax Home:			
Email:	Corporate Senio	or Junior	
Declaration to be Signed by all Applicants  I wish to join the Emirates Culinary Guild. I have read the ECG Constitution and By-laws. I agree to be bound by the requirements of the constitution. If elected, I promise to support the Guild and its endeavors, to the best of my abilities.			
Signed:			
Proposed By:	Sig:	Sig:	
Seconded By:	Sig:		
FOR OFICIAL USE ONLY			
Remarks:			
Payment received?			
	Pin Given. Medal & Co	llar Given	
Approved	Approved		
President Chairman			
Fees:			
Senior Members: Above the rank of chef de partie (or senior chef de partie on executive chef's recommendation).			
Dhs: 350/= joining Includes certificate; member-pin, member medal and ECG ceremonial collar.			
Dhs: 150/= per year thereafter.			
Junior Members: Chef de partie or below Dhs: 50/= membership valid for duration of member's stay in UAE.			
Includes member-pin and certificate.			





### A solid base for high quality cooking

### Hit the top!

### **UHT Whipping** cream

### A versatile cream, ideal for whipping

Président 35.1% fat liquid UHT whipping cream will amaze you. However you use it, it maintains all its qualities and remains an indispensable ingredient for all your recipes.

Light and airy, it produces one of the stiffest whipped creams, with the exceptional whipping rate of 2.5.

Even after 48 hours refrigeration, it still possesses all the qualities of freshly whipped cream, which means that all your creations will also remain as fresh as when you first made them,

Rich and smooth, even when added to ingredients with a high acidic or alcohol content, it is the ideal ingredient to enhance your salads and desserts.

Stable and reliable, it remains consistent even at high temperatures.

Président liquid cream will take your cooking to dizzy heights.

Président liquid cream is recommended by top chefs.







rich and smooth



good reductive qualities

Website: www.lactalis.com

